

Japanese Electronics Companies: Challenges and Countermeasures

11 March, 2010

Financial Research Center Equity Research Dept

Hiroyasu Sato hiroyasu.sato.rc@jp.daiwacm.com

This document is provided as supplementary information and is not intended to be a solicitation for investment. Investment decisions should be made at your own discretion and risk. Content herein is based on information available at the time the report was prepared and may be amended or otherwise changed in the future without notice. We make no representations as to the accuracy or completeness. Daiwa Securities Capital Markets retains all rights related to the content of this report, which may not be redistributed or otherwise transmitted without prior consent.



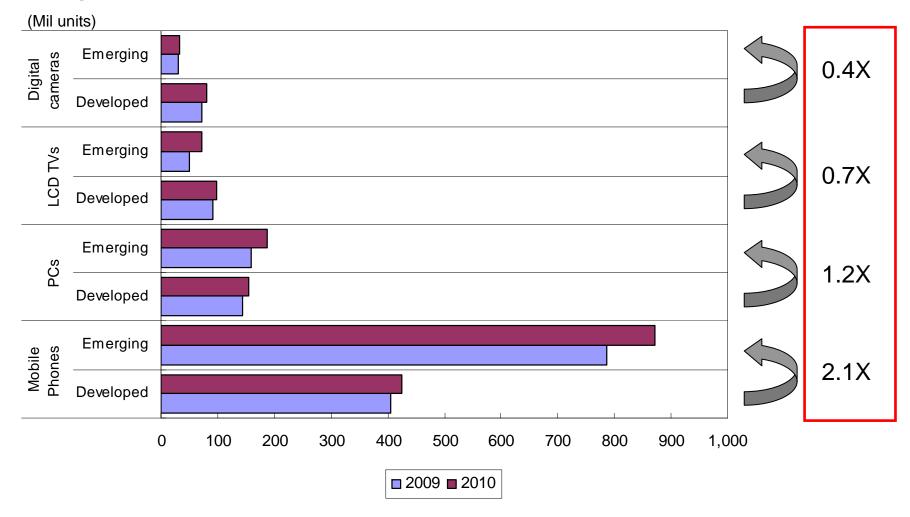
Changing Operating Environment

- 1. Evolving demand mix—focus shifting:
- Japan, US, and Europe → Asia
- Low-volume high-end models → High-volume low-end
- 2. Changes in how value is added
- Changes in function: Hardware → Software/services
 Product advancements accelerating
- Time-based changes: More volatile
 Large-scale changes over short periods of time



Growth Potential in Emerging Economies

> Higher volume needed (also more volatile)

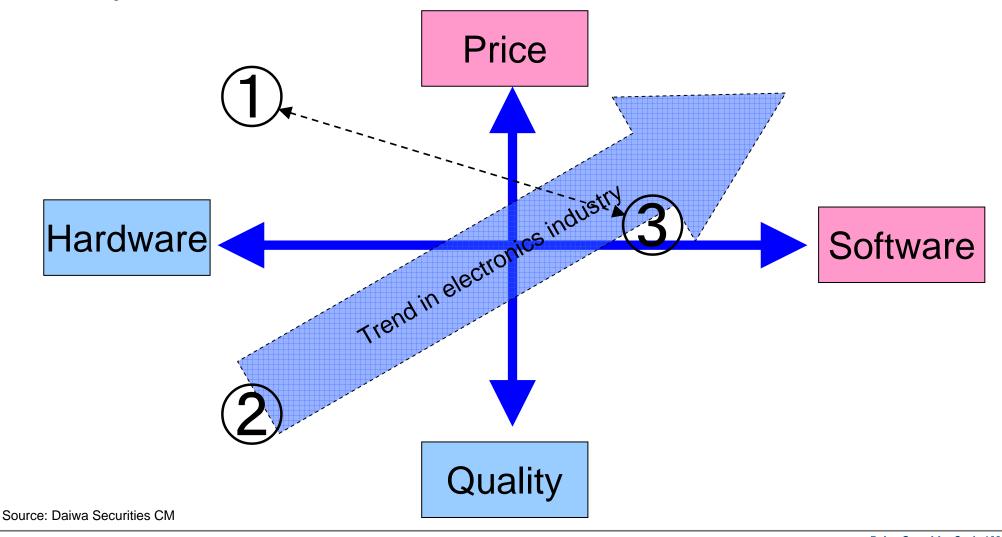


Source: Compiled by Daiwa Securities CM.



Challenges Facing Japanese Electronics Firms

> Japan sandwiched between Asia and US



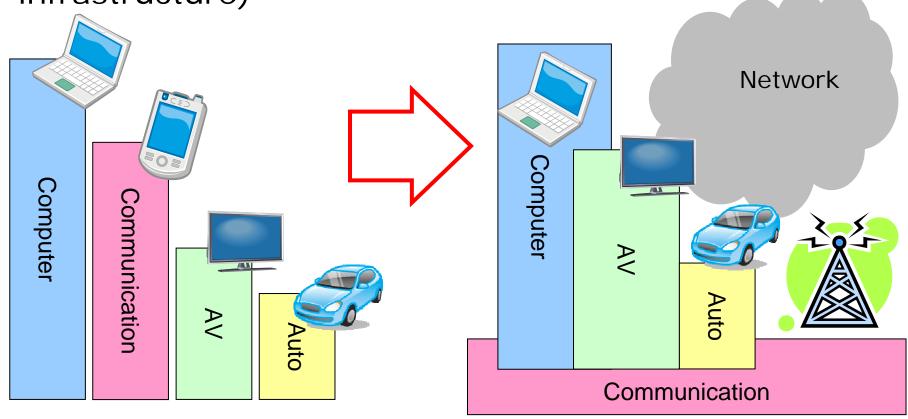
March 2010 Daiwa Securities Capital Markets



Underlying Conditions of Electronics Market Changing

> Changes in tech environment

Cheap, available-anywhere networks (basic infrastructure)





Examples of Changes at Japanese Firms (1)

Changing demand mix

- Operations more thoroughly localized
 - Local production alone not enough
 - Local base needed for all ops—design, R&D, production and sales

> Shimadzu

 Planning and designing spectrophotometers in China; achieved low price by paring functions

FujiFilm Holdings

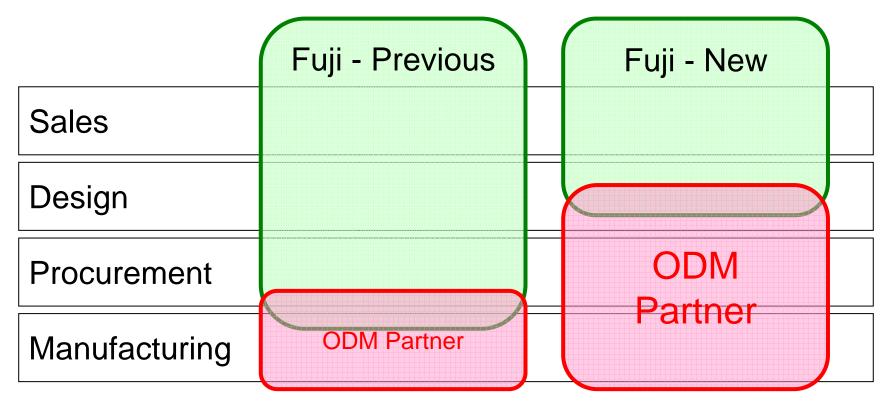
Improved earnings in digital cameras; actively uses ODM partners (making friends out of enemies)



Examples of Changes at Japanese Firms (1)

> FujiFilm Holdings

- Improved earnings in digital cameras; actively uses ODM partners (making friends out of enemies)





Examples of Changes at Japanese Firms (2)

Changes in how value is added

- -Combinations of specialized parts → combinations of standard parts plus software/services
- Hardware manufactured with focus on service offerings
 - -Hardware tech + networks → improved service functionality

> Topcon

 Measuring instruments + GPS → auto controls for agricultural, construction equipment

Ushio

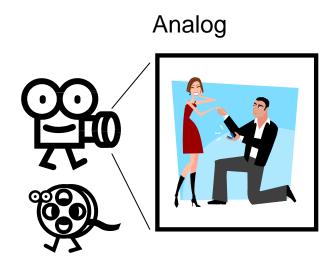
 Projectors + networks → advance warnings of breakdowns thru maintenance services

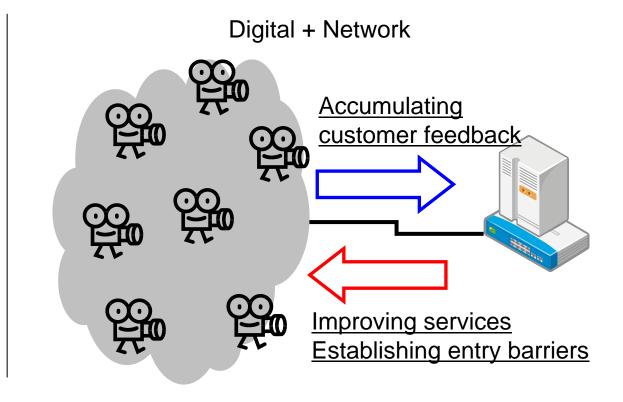


Examples of Changes at Japanese Firms (2)

> Ushio

 Projectors + networks → advance warnings of breakdowns thru maintenance services







Examples of Changes at Japanese Firms (3)

- > Moving away from manufacturing mindset
 - Focus on speed, software/service considerations

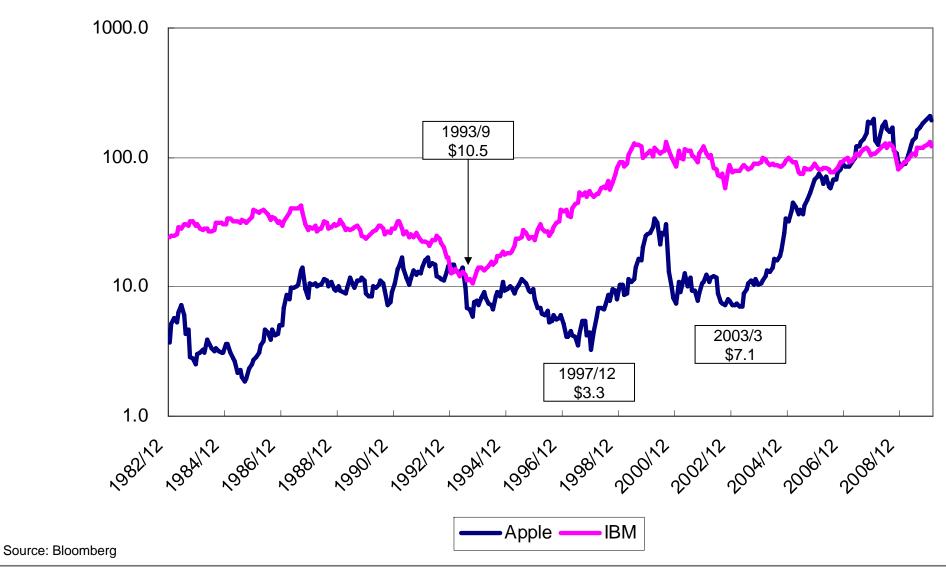
➤ Changes at Panasonic







Example of Stocks Regaining Favor with Investors



March 2010 10

IMPORTANT

This report is provided as a reference for making investment decisions and is not intended to be a solicitation for investment. Investment decisions should be made at your own discretion and risk. Content herein is based on information available at the time the report was prepared and may be amended or otherwise changed in the future without notice. We make no representations as to the accuracy or completeness. Daiwa Securities Capital Markets retains all rights related to the content of this report, which may not be redistributed or otherwise transmitted without prior consent.

Ratings

Issues are rated 1, 2, 3, 4, or 5 as follows:

- 1: Outperform TOPIX/benchmark index by more than 15% over the next six months.
- 2: Outperform TOPIX/benchmark index by 5-15% over the next six months.
- 3: Out/underperform TOPIX/benchmark index by less than 5% over the next six months.
- 4: Underperform TOPIX/benchmark index by 5-15% over the next six months.
- 5: Underperform TOPIX/benchmark index by more than 15% over the next six months.

Benchmark index: TOPIX for Japan, S&P 500 for US, DJ STOXX 600 for Europe, HSI for Hong Kong, STI for Singapore, KOSPI for Korea, TWII for Taiwan, and S&P/ASX 200 for Australia.

Japan

Conflicts of Interest: Daiwa Securities Capital Markets may currently provide or may intend to provide investment banking services or other services to the company referred to in this report. In such cases, said services could give rise to conflicts of interest for Daiwa Securities Capital Markets.

Daiwa Securities Capital Markets and Daiwa Securities Group: Daiwa Securities Capital Markets is a subsidiary of Daiwa Securities Group.

Ownership of Securities: Daiwa Securities Capital Markets may currently, or in the future, own or trade either securities issued by the company referred to in this report or other securities based on such financial instruments. Daiwa Securities Group has filed major shareholding reports for the following companies of which it owns over 5% (as of 15 March 2010): Sumitomo Mitsui Construction (1821); Tanabe Engineering (1828); GABA (2133); Edion (2730); Sapporo Drug Store (2786); Netyear Group (3622); Japan Systems Create (3822); Shuei Yobiko (4678); Soken Chemical & Engineering (4972); Onamba (5816); Nihon Electric Wire & Cable (5817); Kawagishi Bridge Works (5921); Nasu Denki-Tekko (5922); Takadakiko (5923); Okada Alyon (6294); Meisei Electric (6709); Mitsui High-Tec (6966); T.Rad (7236); Shinseido (7415); Endo Manufacturing (7841); Daiko Denshi Tsushin (8023); Astmax (8734); First Juken (8917); DA Office Investment (8976); Kadokawa Group Holdings (9477); Square Enix Holdings (9684); Imperial Hotel (9708); Verite (9904); Valor (9956).

Lead Management: Daiwa Securities Capital Markets has lead-managed public offerings and/or secondary offerings (excluding straight bonds) in the past twelve months for the following companies: MonotaRO (3064); Yashima Denki (3153); TAKE AND GIVE. NEEDS (4331); Daito Pharmaceutical (4577); C'BON Cosmetics (4926); NIKKISO (6376); Toshiba (6502); NEC (6701); Mazda Motor (7261); Ringer Hut (8200); Sumitomo Mitsui Financial Group (8316); Ogaki Kyoritsu Bank (8361); The Toyama Bank (8365); Daiwa Securities Group (8601); T&D Holdings (8795); Tokyo Tatemono (8804); TACT HOME (8915); Nagoya Railroad (9048). (list as of 9 March 2010)

Notification items pursuant to Article 37 of the Financial Instruments and Exchange Law (This Notification is only applicable to where report is distributed by Daiwa Securities Capital Markets Co. Ltd.) Inspected

If you decide to enter into a business arrangement with our company based on the information described in this report, we ask you to pay close attention to the following items.

- In addition to the purchase price of a financial instrument, our company will collect a trading commission* for each transaction as agreed beforehand with you. Since commissions may be included in the purchase price or may not be charged for certain transactions, we recommend that you confirm the commission for each transaction.
- In some cases, our company also may charge a maximum of ¥ 2 million (including tax) per year as a standing proxy fee for our deposit of your securities, if you are a non-resident.
- For derivative and margin transactions etc., our company may require collateral or margin requirements in accordance with an agreement made beforehand with you. Ordinarily in such cases, the amount of the transaction will be in excess of the required collateral or margin requirements.
- There is a risk that you will incur losses on your transactions due to changes in the market price of financial instruments based on fluctuations in interest rates, exchange rates, stock prices, real estate prices, commodity prices, and others. In addition, depending on the content of the transaction, the loss could exceed the amount of the collateral or margin requirements.
- There may be a difference between bid price etc. and ask price etc. of OTC derivatives handled by our company.
- Before engaging in any trading, please thoroughly confirm accounting and tax treatments regarding your trading in financial instruments with such experts as certified public accountants.
- * The amount of the trading commission cannot be stated here in advance because it will be determined between our company and you based on current market conditions and the content of each transaction etc.

When making an actual transaction, please be sure to carefully read the materials presented to you prior to the execution of agreement, and to take responsibility for your own decisions regarding the signing of the agreement with our company.

Corporate Name: Daiwa Securities Capital Markets Co. Ltd.

Financial instruments firm: chief of Kanto Local Finance Bureau (Kin-sho) No.109

Memberships: Japan Securities Dealers Association

Financial Futures Association of Japan

March 2010 Daiwa Securities Capital Markets

Hong Kong

This research is distributed in Hong Kong by Daiwa Capital Markets Hong Kong Limited which is regulated by the Hong Kong Securities and Futures Commission. Recipients of this research in Hong Kong may contact Daiwa Capital Markets Hong Kong Limited in respect of any matter arising from or in connection with this research.

Singapore

This research is distributed in Singapore by Daiwa Capital Markets Singapore Limited and it may only be distributed in Singapore to accredited investors, expert investors and institutional investors as defined in the Financial Advisers Regulations and the Securities and Futures Act. By virtue of distribution to these category of investors, Daiwa Capital Markets Singapore Limited and its representatives are not required to comply with Section 36 of the Financial Advisers Act (Section 36 relates to disclosure of Daiwa Capital Markets Singapore Limited's interest and/or its representative's interest in securities). Recipients of this research in Singapore may contact Daiwa Capital Markets Singapore Limited in respect of any matter arising from or in connection with the research.

United Kingdom

This research report is produced by Daiwa Securities Capital Markets Co. Ltd. and/or its affiliates and is distributed by Daiwa Capital Markets Europe Limited in the European Union, Iceland, Liechtenstein, Norway and Switzerland. Daiwa Capital Markets Europe Limited is authorised and regulated by The Financial Services Authority and is a member of the London Stock Exchange, Eurex and NYSE Liffe. Daiwa Capital Markets Europe Limited and its affiliates may, from time to time, to the extent permitted by law, participate or invest in other financing transactions with the issuers of the securities referred to herein (the "Securities"), perform services for or solicit business from such issuers, and/or have a position or effect praisactions in the Securities or options thereof and/or may have acted as an underwriter during the past twelve months for the issuer of such securities. In addition, employees of Daiwa Capital Markets Europe Limited and its affiliates may have positions and effect transactions in such securities or options and may serve as Directors of such issuers. Daiwa Capital Markets Europe Limited may, to the extent permitted by applicable UK law and other applicable law or regulation, effect transactions in the Securities before this material is published to recipients.

This publication is intended for investors who are not Retail Clients in the United Kingdom within the meaning of the Rules of the FSA and should not therefore be distributed to such Retail Clients in the United Kingdom. Should you enter into investment business with Daiwa Capital Markets Europe's affiliates outside the United Kingdom, we are obliged to advise that the protection afforded by the United Kingdom regulatory system may not apply; in particular, the benefits of the Financial Services Compensation Scheme may not be available.

Daiwa Capital Markets Europe Limited has in place organisational arrangements for the prevention and avoidance of conflicts of interest. Our conflict management policy is available at http://www.daiwacm.com/uk/about-us/corporate-governance-and-regulatory. Regulatory disclosures of investment banking relationships are available at http://www.daiwausa.com/.

Germany

This document has been approved by Daiwa Capital Markets Europe Limited and is distributed in Germany by Daiwa Capital Markets Europe Limited, Frankfurt branch, which is regulated by BaFin (Bundesanstalt fuer Finanzdienstleistungsaufsicht) for the conduct of business in Germany.

United States

This report is distributed in the U.S. by Daiwa Securities America Inc. (DSA). It may not be accurate or complete and should not be relied upon as such. It reflects the preparer's views at the time of its preparation, but may not reflect events occurring after its preparation; nor does it reflect DSA's views at any time. Neither DSA nor the preparer has any obligation to update this report or to continue to prepare research on this subject. This report is not an offer to sell or the solicitation of any offer to buy securities. Unless this report says otherwise, any recommendation it makes is risky and appropriate only for sophisticated speculative investors able to incur significant losses. Readers should consult their financial advisors to determine whether any such recommendation is consistent with their own investment objectives, financial situation and needs. This report does not recommend to U.S. recipients the use of any of DSA's non-U.S. affiliates to effect trades in any security and is not supplied with any understanding that U.S. recipients of this report will direct commission business to such non-U.S. entities. Unless applicable law permits otherwise, non-U.S. customers wishing to effect a transaction in any securities in any securities and other investment products which may be offered to their residents, as well as a process for doing so. As a result, the securities discussed in this report may not be eligible for sales in some jurisdictions. Customers wishing to obtain further information about this report should contact DSA: Daiwa Securities America Inc., Financial Square, 32 Old Slip, New York 10005 (telephone 212-612-7000).

Ownership of Securities. For "Ownership of Securities" information please visit BlueMatrix disclosure Link at http://www.daiwausa.com/report_disclosure.html.

Investment Banking Relationships. For "Investment Banking Relationships" please visit BlueMatrix disclosure link at http://www.daiwausa.com/report_disclosure.html.

DSA Market Making. For "DSA Market Making" please visit BlueMatrix disclosure link at: http://www.daiwausa.com/report disclosure.html. DSA made a market in securities or ADRs of the following issuers at the time this report was published.

Research Analyst Conflicts. For updates on "Research Analyst Conflicts" please visit BlueMatrix disclosure link at http://www.daiwausa.com/report_disclosure.html. The principal research analysts who prepared this report have no financial interest in securities of the issuers covered in the report, are not (nor are any members of their household) an officer, director or advisory board member of the issuer(s) covered in the report, and are not aware of any material relevant conflict of interest involving the analyst or DSA, and did not receive any compensation from the issuer during the past 12 months except as noted: no exceptions.

Research Analyst Certification. For updates on "Research Analyst Certification" and "Rating System" please visit BlueMatrix disclosure link at: http://www.daiwausa.com/report_disclosure.html. The views about any and all of the subject securities and issuers expressed in this Research Report accurately reflect the personal views of the research analyst(s) primarily responsible for this report (or the views of the firm producing the report if no individual analysts[s] is named on the report); and no part of the compensation of such analyst(s) (or no part of the compensation of the firm if no individual analyst[s]) is named on the report) was, is, or will be directly or indirectly related to the specific recommendations or views contained in this Research Report.

The following explains the rating system in the report as compared to relevant local indices, based on the beliefs of the author of the report.

- "1": the security could outperform the local benchmark index by more than 15% over the next six months.
- "2": the security is expected to outperform the local benchmark index by 5-15% over the next six months.
- "3": the security is expected to perform within 5% of the local benchmark index (better or worse) over the next six months.
- "4": the security is expected to underperform the local benchmark index by 5-15% over the next six months.
- "5": the security could underperform the local benchmark index by more than 15% over the next six months.

Additional information may be available upon request.